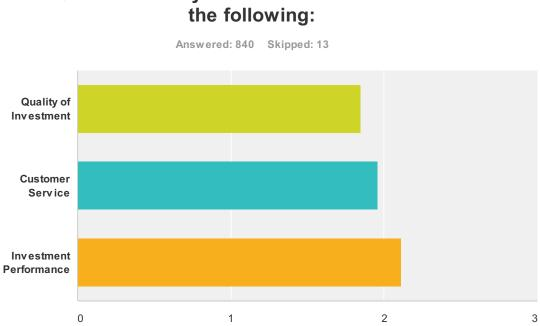


Q1 Who is your current ORP vendor

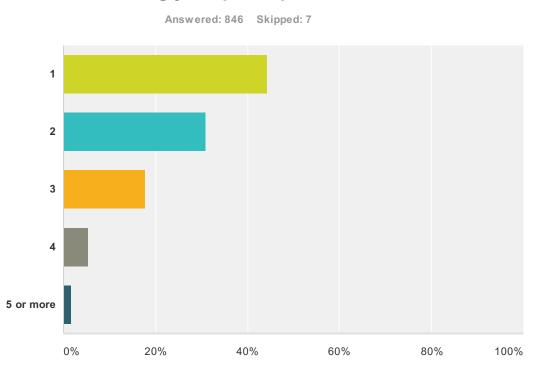
Answer Choices	Responses
Fidelity	28.22% 239
ING	19.36% 164
Lincoln	8.50% 72
Metlife	1.89% 16
Pentegra	3.19% 27
TIAA-CREF	23.49% 199
VALIC	5.90% 50
Other (please specify)	9.45% 80
Total	847



	Excellent	(no label)	(no label)	(no label)	Unacceptable	Total	Average Rating
Quality of Investment	40.65%	38.49%	17.15%	2.88%	0.84%		
	339	321	143	24	7	834	1.85
Customer Service	41.77%	31.72%	17.55%	7.02%	1.94%		
	345	262	145	58	16	826	1.96
Investment Performance	28.35%	41.97%	21.29%	6.69%	1.70%		
	233	345	175	55	14	822	2.11

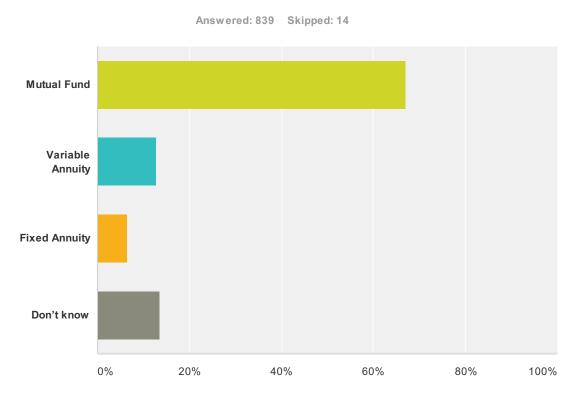
Q2 Please rate your current ORP vendor on the following:

Q3 How many different vendors have you used during your participation in ORP?

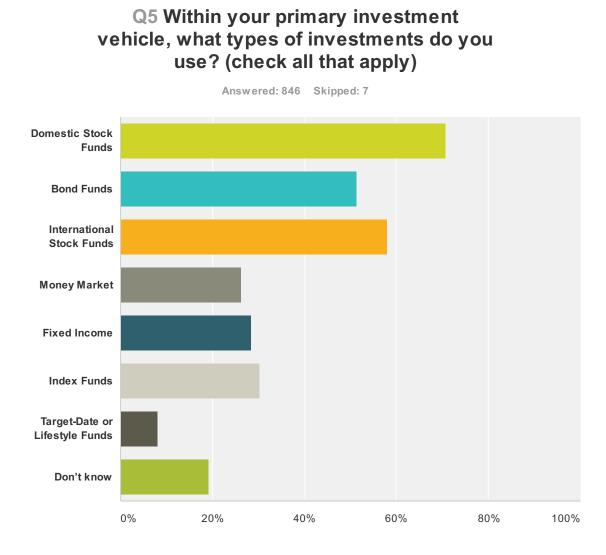


Answer Choices	Responses	
1	44.21%	374
2	30.97%	262
3	17.73%	150
4	5.44%	46
5 or more	1.65%	14
Total		846

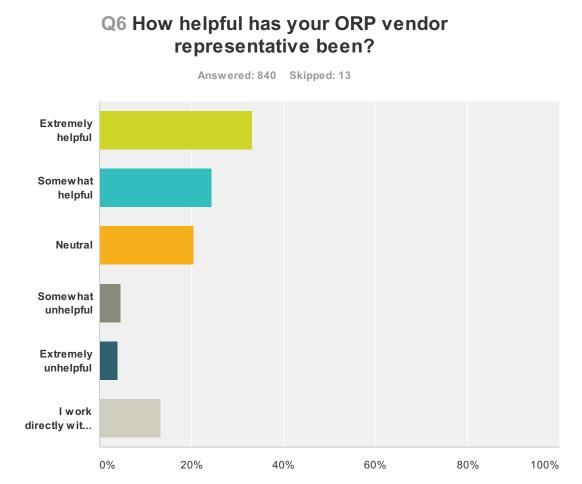
Q4 Which is your primary investment vehicle?



Answer Choices	Responses	
Mutual Fund	67.10% 56	63
Variable Annuity	12.75% 10	07
Fixed Annuity	6.56%	55
Don't know	13.59% 1	14
Total	83	39



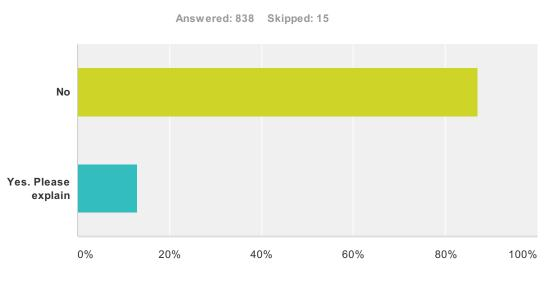
Answer Choices	Responses	
Domestic Stock Funds	70.69%	598
Bond Funds	51.42%	435
International Stock Funds	58.04%	491
Money Market	26.36%	223
Fixed Income	28.37%	240
Index Funds	30.26%	256
Target-Date or Lifestyle Funds	8.04%	68
Don't know	19.15%	162
Total Respondents: 846		



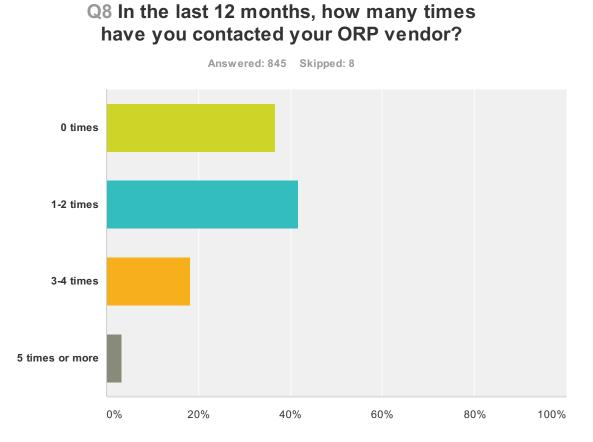
Answer Choices	Responses	
Extremely helpful	33.10%	278
Somewhat helpful	24.52%	206
Neutral	20.36%	171
Somewhat unhelpful	4.64%	39
Extremely unhelpful	4.05%	34
I work directly with the vendor and do not work with a representative	13.33%	112
Total		840

6/26

Q7 Have you had any major service problems with your vendor?



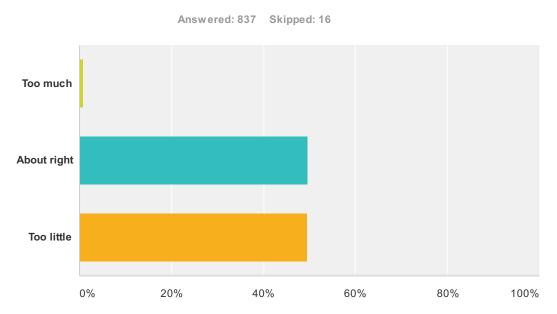
Answer Choices	Responses	
No	86.99%	729
Yes. Please explain	13.01%	109
Total		838



Answer Choices	Responses
0 times	36.80% 31
1-2 times	41.66% 352
3-4 times	18.11% 15.
5 times or more	3.43% 25
Total	84

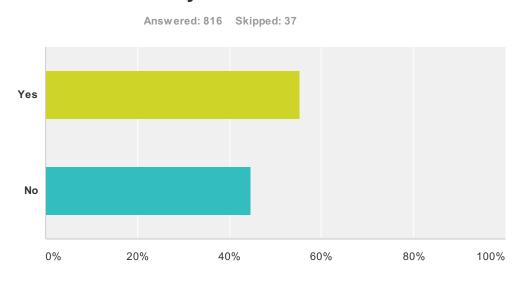
8/26

Q9 When you became eligible to participate in the ORP program, how much information did you receive from your Human Resources and/or Payroll office?



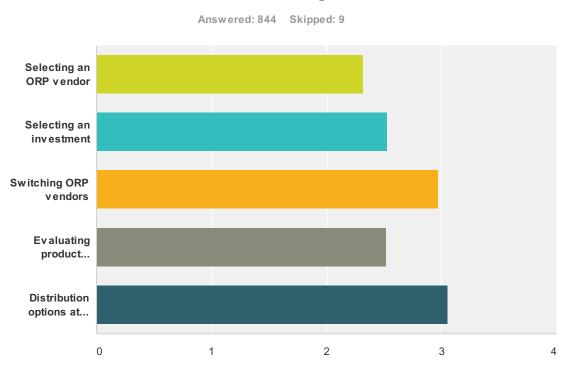
Answer Choices	Responses	
Too much	0.84%	7
About right	49.70%	416
Too little	49.46%	414
Total		837

Q10 Were the ORP materials provided by your Human Resources and/or Payroll office easy to understand?



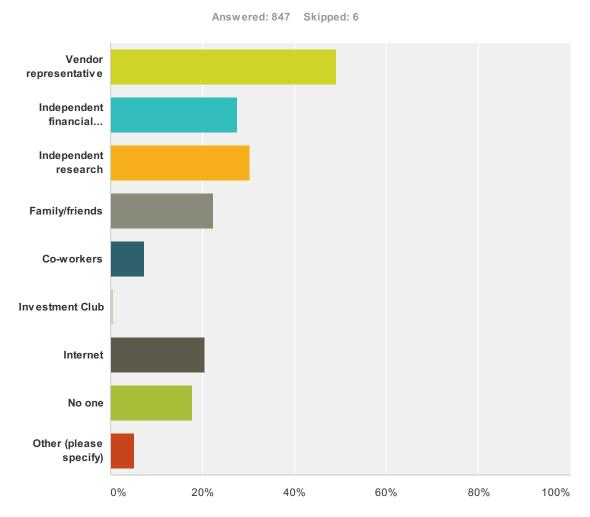
Answer Choices	Responses	
Yes	55.39%	452
No	44.61%	364
Total		816

Q11 Please rate your confidence level in the following:

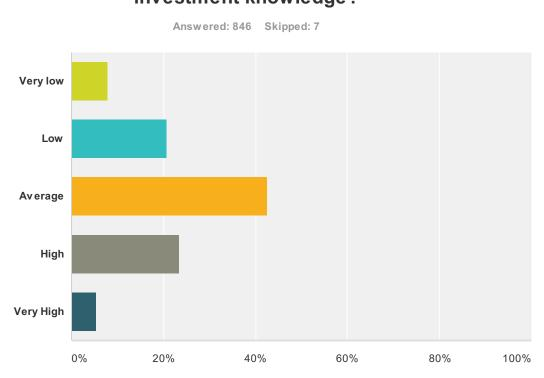


	Very Confident	(no label)	(no label)	(no label)	Not Confident	Total	Average Rating
Selecting an ORP vendor	34.20%	28.27%	18.65%	9.14%	9.74%		
	288	238	157	77	82	842	2.32
Selecting an investment	25.12%	30%	22.86%	10.83%	11.19%		
	211	252	192	91	94	840	2.53
Switching ORP vendors	18.87%	21.09%	24.66%	15.29%	20.10%		
	153	171	200	124	163	811	2.97
Evaluating product performance	23.72%	31.35%	23.12%	12.51%	9.30%		
	199	263	194	105	78	839	2.52
Distribution options at retirement	12.56%	23.79%	26.45%	19.69%	17.51%		
	104	197	219	163	145	828	3.06

Q12 Who provides you with financial and retirement planning assistance? (check all that apply)



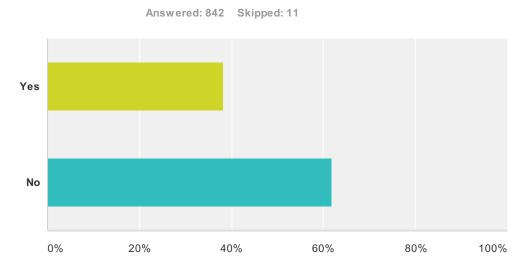
Answer Choices	Responses
Vendor representative	49.00% 415
Independent financial planner	27.63% 234
Independent research	30.34% 257
Family/friends	22.31% 189
Co-workers	7.32% 62
Investment Club	0.71% 6
Internet	20.43% 173
No one	17.83% 151
Other (please specify)	5.31% 45
Total Respondents: 847	



Q13 How would you describe your level of	
investment knowledge?	

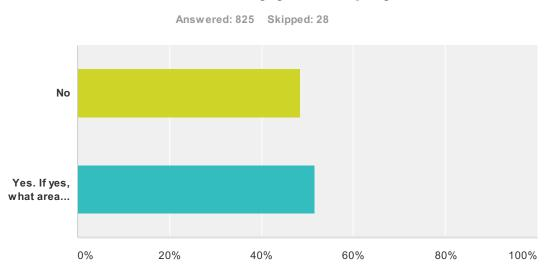
Answer Choices	Responses	
Very low	7.92%	67
Low	20.69%	175
Average	42.55%	360
High	23.40%	198
Very High	5.44%	46
Total		846

Q14 Have you ever visited the System Benefits Administration Retirement Programs website (http://www.tamus.edu/offices/benefits/reti rement/) to obtain information about ORP?

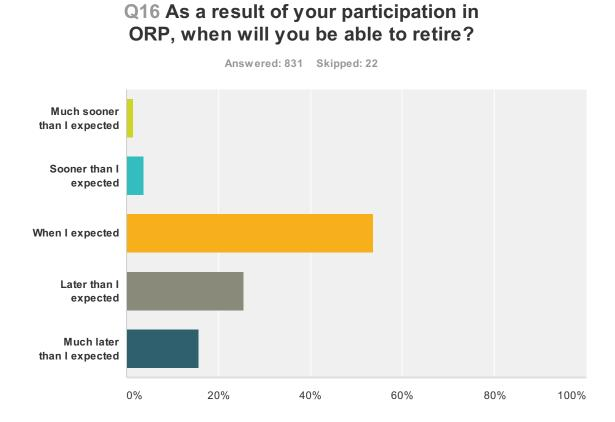


Answer Choices	Responses	
Yes	38.12%	321
No	61.88%	521
Total		842

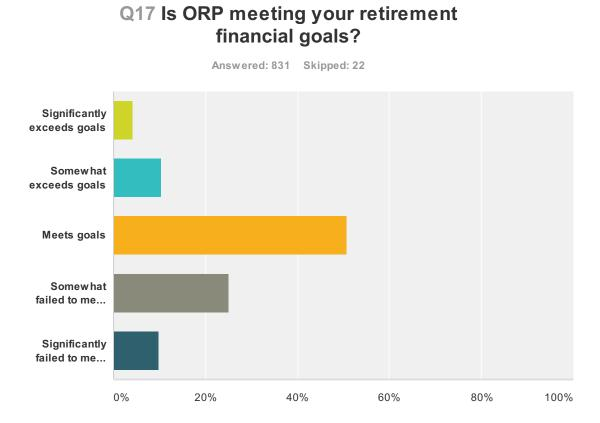
Q15 Would you like more financial education offered by your employer?



Answer Choices	Responses	
No	48.36%	399
Yes. If yes, what area interests you most?	51.64%	426
Total		825



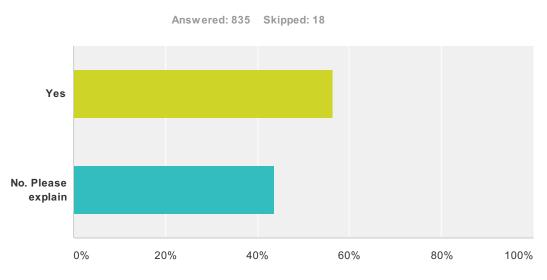
Answer Choices	Responses
Much sooner than I expected	1.44% 12
Sooner than I expected	3.85% 32
When I expected	53.67% 446
Later than I expected	25.39% 211
Much later than I expected	15.64% 130
Total	831



Answer Choices	Responses	
Significantly exceeds goals	4.09%	34
Somewhat exceeds goals	10.35%	86
Meets goals	50.66%	421
Somewhat failed to meet goals	25.03%	208
Significantly failed to meet goals	9.87%	82
Total		831

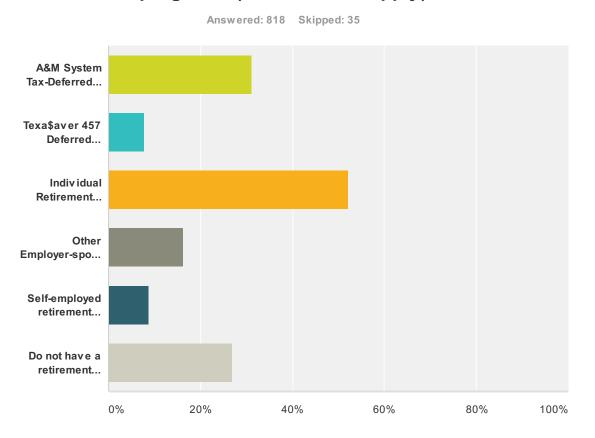
17/26

Q18 If you could go back and choose again between ORP and TRS, would you make the same selection?



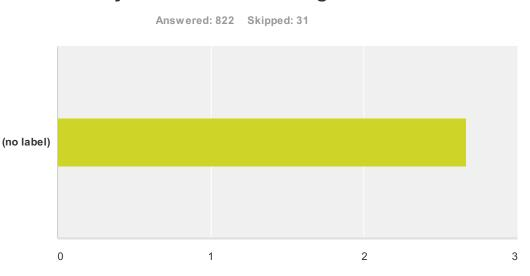
Answer Choices	Responses	
Yes	56.29%	470
No. Pleaœ explain	43.71%	365
Total		835

Q19 Do you have additional retirement accounts outside of the Texas ORP program? (check all that apply)



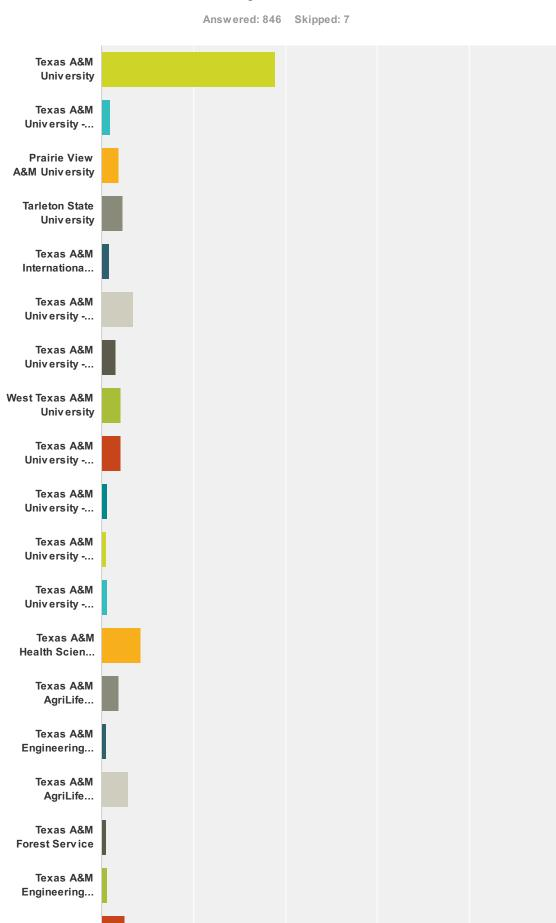
Answer Choices	Responses	
A&M System Tax-Deferred Account (TDA)	31.17%	255
Texa\$aver 457 Deferred Compensation Plan (DCP)	7.70%	63
Individual Retirement Account (IRA)	52.20%	427
Other Employer-sponsored Retirement Account	16.38%	134
Self-employed retirement account	8.80%	72
Do not have a retirement account other than ORP	27.02%	221
Total Respondents: 818		

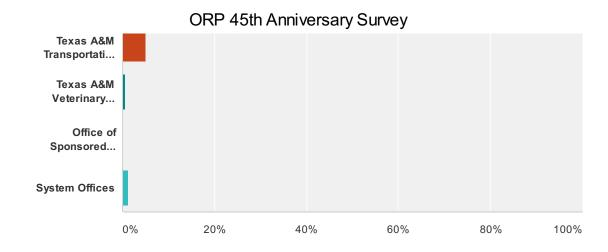
Q20 Overall, how secure do you feel about your retirement savings?



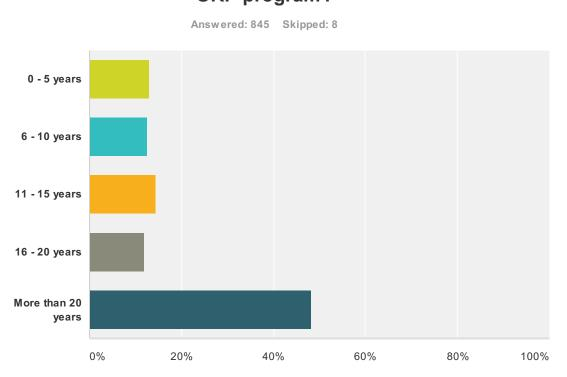
	Very Secure	(no label)	(no label)	(no label)	Very Insecure	Total	Average Rating
(no label)	17.40%	32.73%	26.40%	12.90%	10.58%		
	143	269	217	106	87	822	2.67

Q21 Where are you employed in the A&M System?





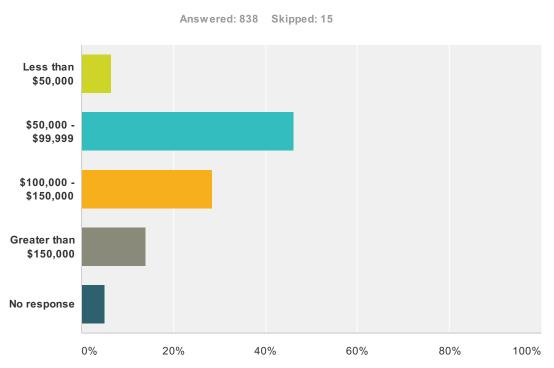
Answer Choices	Responses	
Texas A&M University	37.71%	319
Texas A&M University - Galveston	1.89%	16
Prairie View A&M University	3.66%	31
Tarleton State University	4.49%	38
Texas A&M International University	1.65%	14
Texas A&M University - Corpus Christi	6.97%	59
Texas A&M University - Kingsville	3.19%	27
West Texas A&M University	4.26%	36
Texas A&M University - Commerce	4.14%	35
Texas A&M University - Texarkana	1.18%	10
Texas A&M University - Central Texas	0.95%	8
Texas A&M University - San Antonio	1.30%	11
Texas A&M Health Science Center	8.63%	73
Texas A&M AgriLife Research	3.78%	32
Texas A&M Engineering Experiment Station	0.95%	8
Texas A&M AgriLife Extension Service	5.79%	49
Texas A&M Forest Service	1.06%	9
Texas A&M Engineering Extension Service	1.30%	11
Texas A&M Transportation Institute	5.08%	43
Texas A&M Veterinary Medical Diagnostic Laboratory	0.59%	5
Office of Sponsored Research	0.12%	1
System Offices	1.30%	11
Total		846



Q22 How long have you participated in the ORP program?

Answer Choices	Responses	
0 - 5 years	13.02% 11	10
6 - 10 years	12.43% 10	05
11 - 15 years	14.44% 12	22
16 - 20 years	11.83% 10	00
More than 20 years	48.28% 40	08
Total	84	45

Q23 What is your current salary?



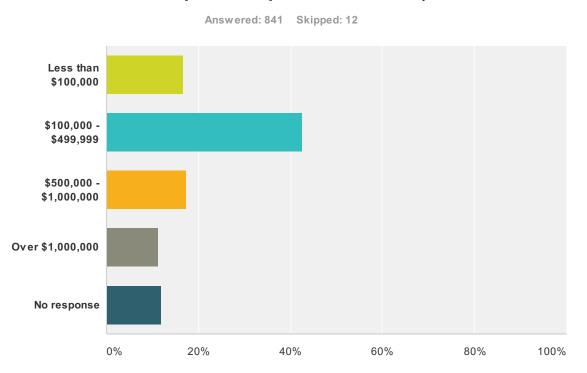
Answer Choices	Responses	
Less than \$50,000	6.44%	54
\$50,000 - \$99,999	46.06%	386
\$100,000 - \$150,000	28.40%	238
Greater than \$150,000	14.08%	118
No response	5.01%	42
Total		838

Q24 What is your current age?

Answered: 839 Skipped: 14

Answer Choices	Responses
Under 30	1.43% 12
30 - 39	8.46% 71
40 - 49	14.18% 119
50 - 59	35.28% 296
60 - 65	22.77% 191
Over 65	17.88% 150
Total	839

Q25 What is your total current ORP account balance? (Include all Texas ORP accounts from past and present vendors)



Answer Choices	Responses
Less than \$100,000	16.77% 141
\$100,000 - \$499,999	42.69% 359
\$500,000 - \$1,000,000	17.36% 146
Over \$1,000,000	11.30% 95
No response	11.89% 100
Total	841